### CENTURY BUILDING FOR LEASE: 2,222 SF & 2,819 SF

20021 80TH AVE S | KENT, WA 98032

### WAREHOUSE/OFFICE SPACE AVAILABLE



entrally located in Kent, this single-story, 27,120 square foot office and warehouse property offers easy access to I-5, I-405 and SR-167.

With units ranging between 1,592 and 4,650 square feet, the Century Building is able to accommodate your business needs!

#### **PROPERTY FEATURES**

- Grade-level loading
- 14' 16' ceiling height
- 208 volt, 3-phase power
- Insulated building
- Excellent Kent Valley location



**SPENCER MEAD** 206.787.1476 smead@neilwalter.com **GRIFFIN DAY** 206.787.1474 gday@neilwalter.com

professionally managed/owned by:



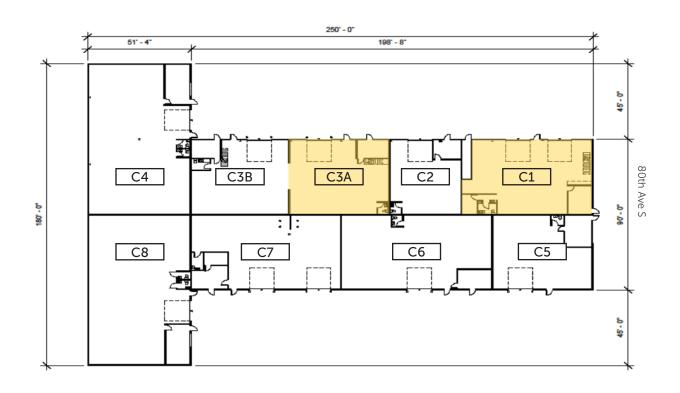
# CENTURY BUILDING

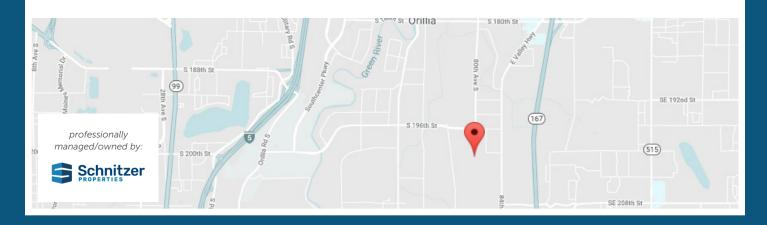
20021 80TH AVE S | KENT, WA 98032



### **Current Lease Opportunities**

	Unit #	Total SF	Office SF	Monthly Base Rent	NNN/Month (Estimated)	Comments
	C-1	2,819	430	Call Broker	\$1,128	2 GL doors
1	C-3A	2,222	245	Call Broker	\$889	Available 3/1/25; 1 GL doors



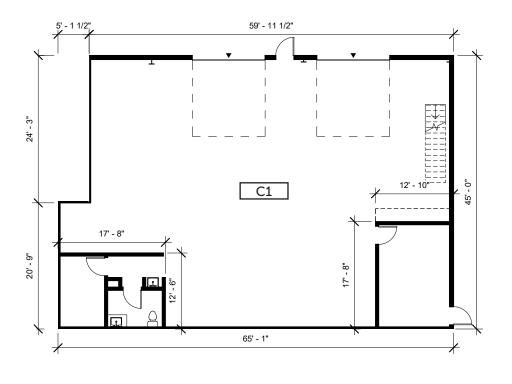


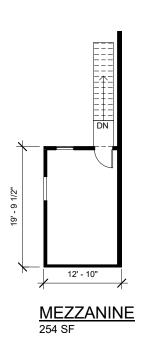
# CENTURY BUILDING

20021 80TH AVE S | KENT, WA 98032



Unit #	Total SF	Office SF	Monthly Base Rent	NNN/Month (Estimated)	Comments
C-1	2,819	430	Call Broker	\$1,128	2 GL doors





professionally managed/owned by:

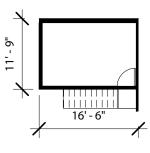
Schnitzer
PROPERTIES

### CENTURY BUILDING

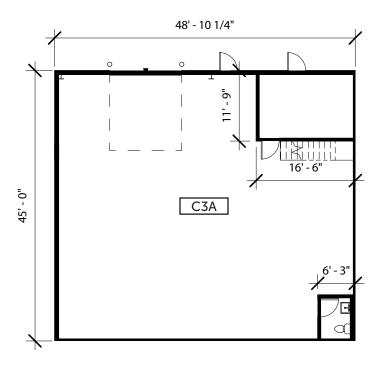
20021 80TH AVE S | KENT, WA 98032



Unit #	Total SF	Office SF	Monthly Base Rent	NNN/Month (Estimated)	Comments
C-3A	2,222	245	Call Broker	\$889	Available 3/1/25; 1 GL doors



#### **MEZZANINE**



professionally managed/owned by:

Schnitzer
PROPERTIES